

I'M GOING DIGITAL!

学习数码, 马上行动! SAYA AKAN GUNA DIGITAL! நான் மின்னிலக்கமயமாகிறேன்!

E-Payment Learning Journey

- 1. PayNow
- 2. SGQR
- 3. DBS digibanking SG
- 4. DBS PayLah
- 5. OCBC Mobile Banking
- 6. OCBC Pay Anyone

- 7. UOB Mighty
- 8. Grabpay
- 9. Singtel Dash
- 10. FairPrice Scan & Go
- 11. Cybersecurity
- 12. Scam

Starter Kit on PayNow

DID YOU KNOW?

With PayNow, you can send and receive Singapore Dollar funds from one bank to another in Singapore almost instantly by using just your registered mobile number or Singapore NRIC/FIN.

STEP 1

on your mobile device

Install your preferred bank app

Go to the Apple App Store or Google Play Store is to download any of the bank apps supported under PayNow and launch the application.

Examples of Participating Banks Supporting PayNow



You will need to install and activate internet banking for your bank account prior to setting up PayNow.

Assistance is available (if required) over the counter at the nearest banking branch.

STEP 2 Link PayNow to your bank account **PayNow** 2FA received! **PayNow** Mobile: Nickname: SMS OTP: **7890 John Tan 1 8 1 8 **NRIC/FIN:** SUBMIT S****888A You will receive a 1. Launch your preferred 2. Enter a nickname for 2FA (e.g. SMS OTP) for bank app and link your your PayNow account, verification to complete mobile number and/or avoid using your full the registration. name, to help others Singapore NRIC/FIN. identify who you are on PayNow. INFOCOMM MEDIA DEVELOPMENT **:DIGITAL**

STEP 3

Scan PayNow QR with your bank app and make payment




1. Launch your preferred bank app and select the scan QR function within the app to capture the PayNow QR.



2. Scan the PayNow QR displayed by the merchant and check the merchant name.



3. Enter the transaction 4. You will receive a amount and verify the merchant name on your mobile phone before you proceed with the payment.



payment notification message. The amount is immediately deducted from your bank account and credited to the merchant.

Cyber security tips (Credit: Cyber Security Agency of Singapore)

- Do not reveal your password, OTP or any other personal details to anyone or unknown websites.
- Do not save your banking and personal details in your devices and websites. Log out after completing a transaction.
- Set up SMS/email notification alerts and allow in-app push notifications for your banking transactions so that you can monitor them for any suspicious activity.



HELPING YOU MAKE CONNECTIONS THAT MATTER



Because life is more colourful when you're connected

Seniors Go Digital is a programme that is specially designed to help you begin your digital journey, with online resources and fun learning sessions that will let you pick up new skills.

S go.gov.sg/SeniorsGoDigital

C 6377 3800

Find Out More





Starter Kit on SGQR

SG Digital

SGQR

DID YOU KNOW?

SGQR is a single payment QR code that combines the QR codes of different electronic payment schemes. Consumers just need to look at the bottom of the SGQR label to see which payment option is accepted by the merchant.

STEP 1 Install your preferred mobile payment app on your mobile phone

Go to the Apple App Store or Google Play Store to download any of the payments apps supported under SGQR and launch the application.

code scanner to



STEP 2 Scan SGQR and make payment TASTY TASTY CHICKEN RICE CHICKEN RICE ->> \$3.50 PAY PAID 1. Launch your 2. Scan the SGQR 3. Enter the transaction 4. You will receive a preferred payment displayed by amount and verify payment notification app's built-in QR the merchant

capture the SGQR. merchant name.

and check the

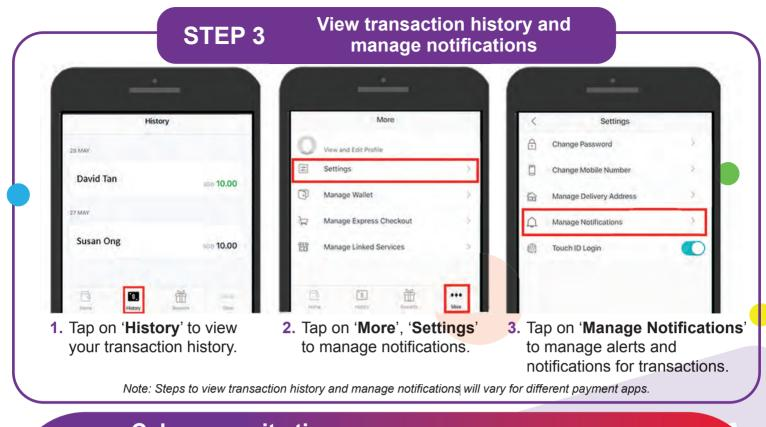
3. Enter the transaction amount and verify the merchant name in your mobile phone before proceeding with the payment.

You will receive a payment notification message. The amount is immediately deducted from your e-wallet/ account and credited to the merchant.

Note: Steps to scan SGQR and make payment will vary for different payment apps.







Cyber security tips (Credit: Cyber Security Agency of Singapore)

- Never disclose your mobile banking or payment wallet User ID, PIN & One-Time Password (OTP) to anyone.
- Check the payment wallet to ensure that the merchant name and amount are correct before payment.
- Download apps only from official sources.





Because life is more colourful when you're connected

Seniors Go Digital is a programme that is specially designed to help you begin your digital journey, with online resources and fun learning sessions that will let you pick up new skills.

S go.gov.sg/SeniorsGoDigital

6377 3800

Find Out More

0 🛛 🖂 info@sdo.gov.sg





SG Digital Starter Kit on DBS digibank SG app

DID YOU KNOW?

The digibank app is packed with clever design touches to make your banking quicker, easier and safer. Access the bank in your pocket - check account balance, transfer funds, view eStatements, update particulars and lots more all on-the-go.



PERSONAL DETAILS Select identity Type Passport	
User ID	
PIN S1234567	
Forgot User ID or PIN?	urth
LOG IN	
New to digibank? Steps to	he on-screer complete gistration.
	will need you
I. Launch the app and 2. Iap on 'Get Started ' DBS/POSE	

STEP 3 Explore your DBS Digibank app



1. Check account balance on your DBS digibank. bie en encode version de la competencia de la c

Review your transaction history.

3. Make online payments

PATNON

9:41

A Search for a recipi

or transfers and more!

Cyber security tips

- Never disclose your digibank User ID, PIN, OTP or Digital Token Approval and account details to anyone.
- Enable your Transaction Alerts to stay informed instantly of transactions on your account via SMS or email.
- Never leave your digibank session unattended, log out after use.

Credit: Content provided by 🔀 DBS



HELPING YOU MAKE CONNECTIONS THAT MATTER



Because life is more colourful when you're connected

Seniors Go Digital is a programme that is specially designed to help you begin your digital journey, with online resources and fun learning sessions that will let you pick up new skills.

S go.gov.sg/SeniorsGoDigital

6377 3800

Find Out More





Starter Kit on DBS PayLah!

DID YOU KNOW?


Singapore's favourite payments app now lets you do more than just pay. With more than 80,000 acceptance points across retail and service outlets, use PayLah! today to discover a world of exclusive deals for food, shopping, rides, movies and more.



DBS

PayLah!

Scan QR with DBS PayLah! app and make payment



 Tap on 'Scan' on the home screen to scan the merchant's QR code.



2. Scan the merchant's QR code.

<	Review Transaction
A A	BC PTE LTD
Pay From	
PayLah!	
Surrent ba	lance SS0.00
Balance Fro	m
Bank Ao Passboo	count k XXXXX
Total Am	ount

3. Review the merchant and payment details before proceeding.

	story	
D4 JUL		
Top up my wallet	500 5.20	
AH HUA EAT	sao 5.20	
Top up my wallet	sop 11.20	
ALI LITA EAT		
	Language Marke	
	Nemica New	

0.40

4. Tap on '**History**' to view your transaction history after completing the payment.

Cyber security tips

STEP 3

- Never disclose your digibank User ID, PIN, OTP or Digital Token Approval and account details to anyone.
- Enable your Transaction Alerts to stay informed instantly of transactions on your account via SMS or email.
- Never leave your digibank session unattended, log out after use.

Credit: Content provided by 🔀 DBS



HELPING YOU MAKE CONNECTIONS THAT MATTER



Because life is more colourful when you're connected Seniors Go Digital is a programme that is specially designed to help you begin your digital

Seniors Go Digital is a programme that is specially designed to help you begin your digital journey, with online resources and fun learning sessions that will let you pick up new skills.

Find Out More

S go.gov.sg/SeniorsGoDigital

6377 3800





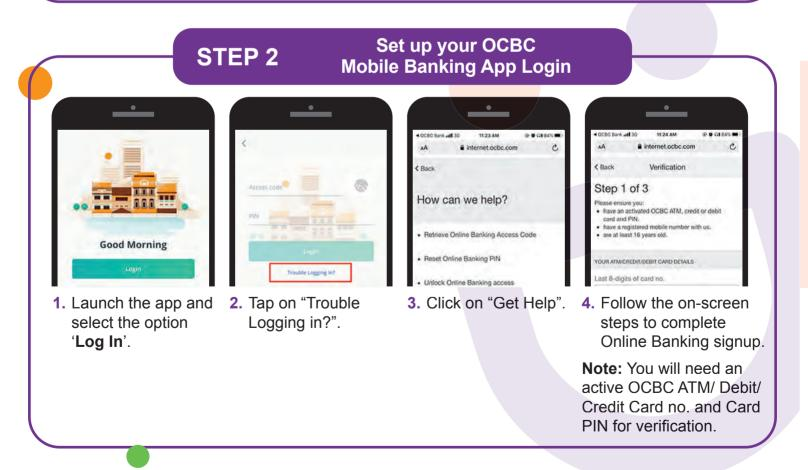


SG Digital Starter Kit on OCBC Mobile Banking

DID YOU KNOW?

The OCBC Mobile Banking App allows you to manage your funds and access your bank details easily on-the-go.

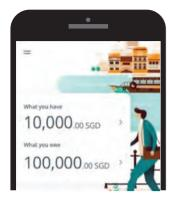








Explore the OCBC Mobile Banking App



1. Check account balance on your OCBC Mobile Banking App.

		-
Your	activity	See all
04 Apr		SGD
Γ.	STARBUCKS FTE LTD *C8142923C4574922 5/	N -70.00
360	STARBUCKS PTE LTD *C8142923C4574922 SI	-70.00 Ponding
SSA	STARBUCKS PTE LTD *C8142923C4574922	1,000,000.00
360	STARBUCKS PTE LTD	1,000,000.00

2. Review your transaction history.

= Transfer Funds	
TRANSFER TO	
Account number	>
Mobile number	>
Via PayNow	
NRIC/FIN number	>
Via PayNow	
Unique entity no. (UEN) Via PayNow	>

3. From Menu, select "Transfer" and transfer funds.

K Back Pay	Bills
BILLING ORGANISATION	Single bill payment
From	То
360 Account 612-345678-901	AMERICAN EXPRESS
Bill reference no.:	

 From Menu, select "Pay" and pay bills.

Cyber security tips

STEP 3

- Do not reveal your access code or PIN to anyone.
- Always inform the Bank when you change your contact details.
- Do not access online banking using jail-broken or "rooted" mobile devices.
- Read your SMS alerts carefully and contact the Bank when you receive alerts on transactions that were not performed by you.

Credit: Content provided by OCBC Bank



HELPING YOU MAKE CONNECTIONS THAT MATTER



Because life is more colourful when you're connected Seniors Go Digital is a programme that is specially designed to help you begin your digital

Seniors Go Digital is a programme that is specially designed to help you begin your digita journey, with online resources and fun learning sessions that will let you pick up new skills.

S go.gov.sg/SeniorsGoDigital C 63

6377 3800

Find Out More

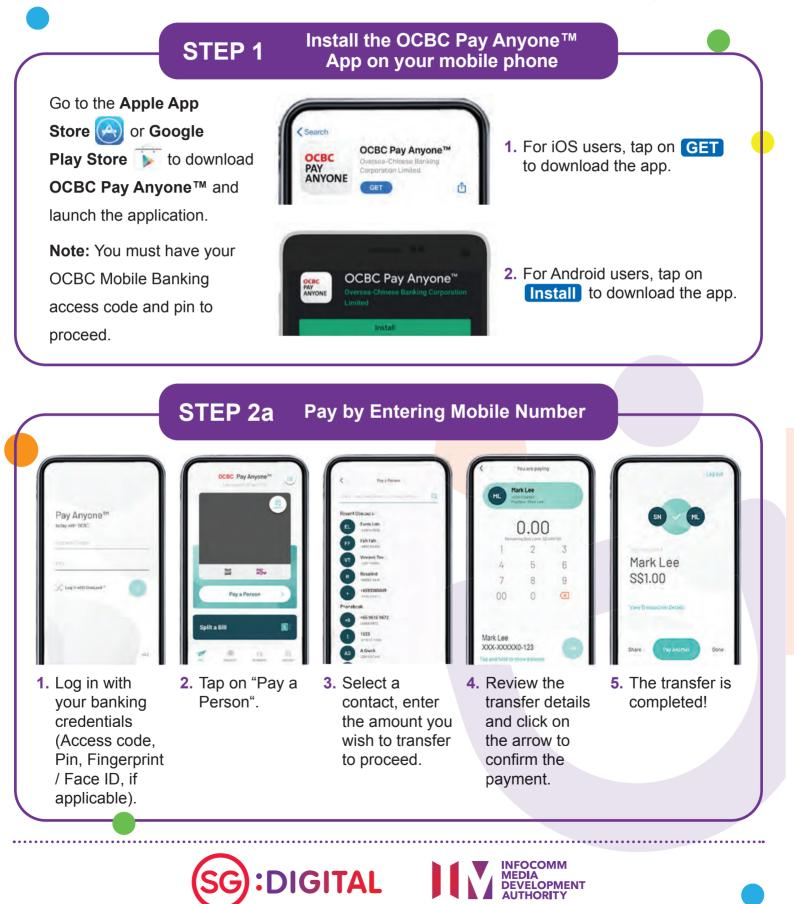




SG Digital **Starter Kit on Using OCBC Pay** Anyone™

DID YOU KNOW?

OCBC PAY ANYONE OCBC Pay Anyone[™] lets you pay everyone - including those on PayNow - using their mobile number. You may also pay directly to a wide range of participating merchants by scanning QR codes.



:DIGITAL

STEP 2b Scan QR with OCBC Pay Anyone™ App and make payment



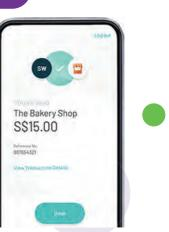
1. Scan/ Import the Net QR or PayNow QR to start your transaction.

UEN	Bakery Sho w. Seosseoer w. TheBakeryS	
	0.00	
1	2	3
4	5	6
7	8	9
00	0	×
Frank Account XXX8-001		6

 Ensure the merchant's name is correct and enter the payment amount.

The B	Nu are paying lakery Sho Stossooose TheBakeryS	p.
PayNow Ret	.No. 987654	321 601
1	2	3
4	5	6
7	8	9
.00	0	×
Frank Account XXX8-001		

3. Tap on the arrow to confirm the payment.



And you're done!

Cyber security tips

- Do not reveal your access code or PIN to anyone.
- Always inform the Bank when you change your contact details.
- Do not access online banking using jail-broken or "rooted" mobile devices.
- Read your SMS alerts carefully and contact the Bank when you receive alerts on transactions that were not performed by you.

Credit: Content provided by OCBC Bank



HELPING YOU MAKE CONNECTIONS THAT MATTER



Because life is more colourful when you're connected

Seniors Go Digital is a programme that is specially designed to help you begin your digital journey, with online resources and fun learning sessions that will let you pick up new skills.

S go.gov.sg/SeniorsGoDigital

6377 3800

Find Out More







Starter Kit on UOB Mighty

DID YOU KNOW?

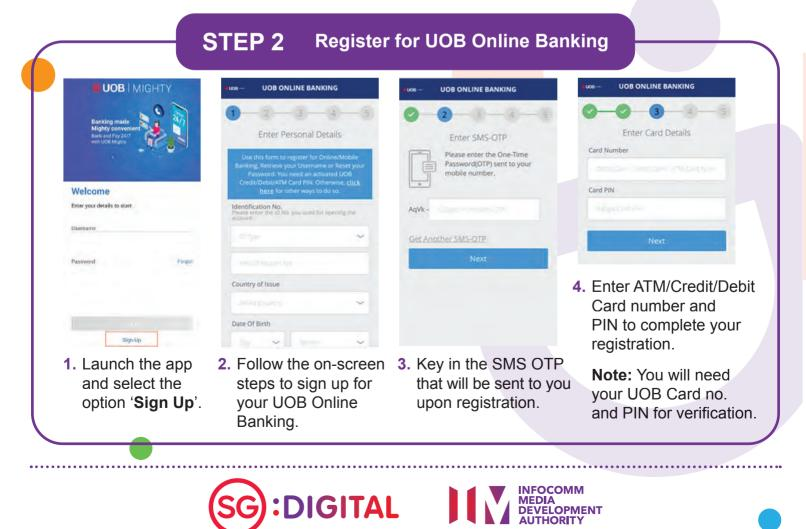
UOB Mighty app is an all-in-one mobile banking app for UOB customers. It allows you to view your bank account details on-thego and allow cashless transaction via QR payments.



UOB

MIGHTY

SINGAPORE



Scan QR with UOB Mighty app **STEP 3** and make payment



UOB | MIGHTY PAY 174 Featured Services 23

- 1. Launch and login 2. Tap on the QR PAY with your UOB Mighty app.
 - to access the app's built-in QR code scanner to capture SGQR.
- × QR Pay 5 1931 D
- Scan the SGQR displayed by the merchant and check the merchant name

<	QR Pay	
To ABC N 100987	Aerchant 4309GSX	
Bill Reference	(Optional)	
Amount (SGD)	11	_

Enter the transaction amount and verify the merchant name before proceeding with the payment.

Amount will be deducted from your account and credited directly to the merchant.

Cyber security tips

- Keep your credentials confidential at all times, do not share it with anyone. UOB and our partners will never request for your username, password or One-Time-Password (OTP) over phone or email.
- Always log out after an online banking session.
- Change your password immediately if you suspect your account has been compromised.

Credit: Content provided by HHUOB 大华银行



HELPING YOU MAKE CONNECTIONS THAT MATTER



Because life is more colourful when you're connected

Seniors Go Digital is a programme that is specially designed to help you begin your digital journey, with online resources and fun learning sessions that will let you pick up new skills.

S go.gov.sg/SeniorsGoDigital

6377 3800

Find Out More

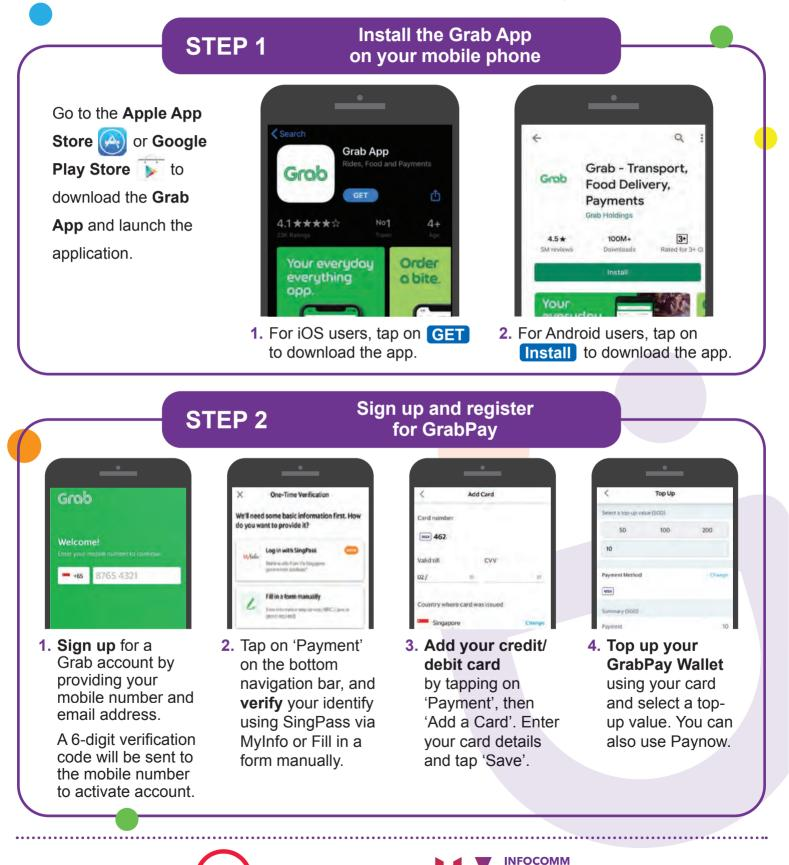




Starter Kit on GrabPay

DID YOU KNOW?

GrabPay supports a collection of cashless payment methods, such as credit/debit cards, partner wallets like PayPal and GrabPay balance. Enjoy the ease of paying for your rides, food deliveries, online shopping, in-store purchases and more!

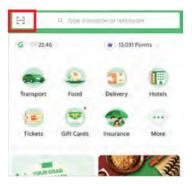


:DIGITAL

MEDIA DEVELOPMENT AUTHORITY

GrabPau

STEP 3



1. Use GrabPay in-stores by tapping on the scan QR button at the top left corner. You can also book a ride or order food delivery.

Scan QR with GrabPay

and make payment

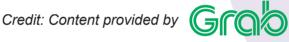
2. Scan the merchant's QR Code and enter the transaction amount.

	Payment Made
50	° 5.50
	hant Name sant Address
Date & Taine	2 Aug 2012, 7:37 PM
Puid by	GrabPay Credits
	360 45.00

3. Verify the merchant name and transaction amount in your mobile phone before proceeding with the payment.

Cyber security tips

- Set up a 6-digit GrabPay PIN to keep payments more secure.
- Never disclose your OTP, password or other personal details with anvone or unknown websites.
- Please do not give any personal details to third-party websites or apps claiming to be Grab. All requests for information needed for verification purposes will take place within the Grab app.





HELPING YOU MAKE CONNECTIONS THAT MATTER



Because life is more colourful when you're connected

Seniors Go Digital is a programme that is specially designed to help you begin your digital journey, with online resources and fun learning sessions that will let you pick up new skills.



6377 3800

Find Out More

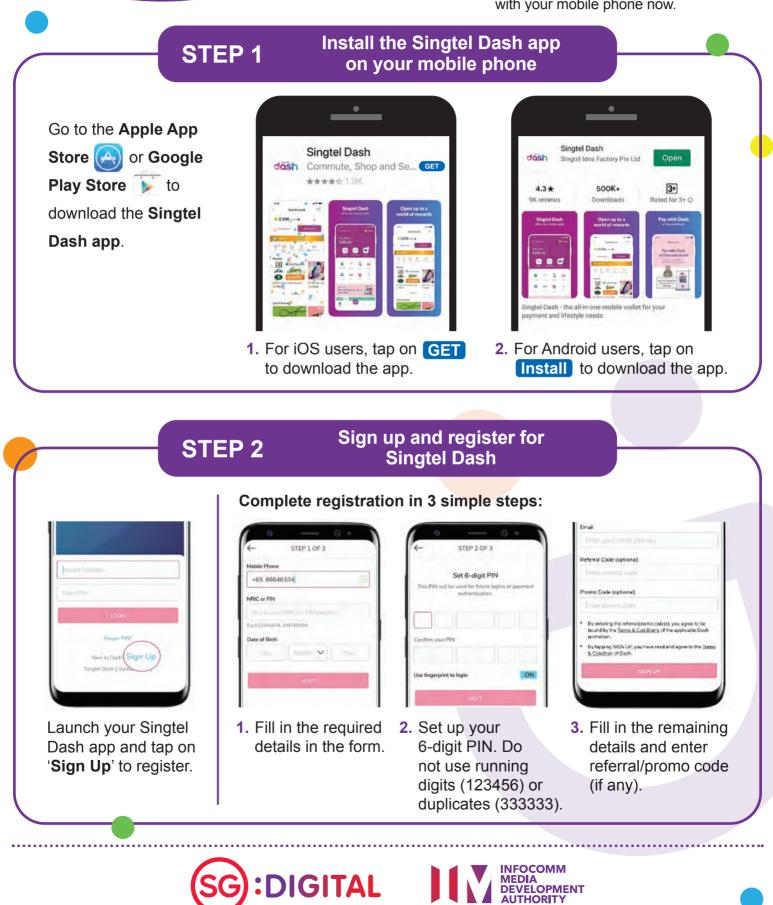




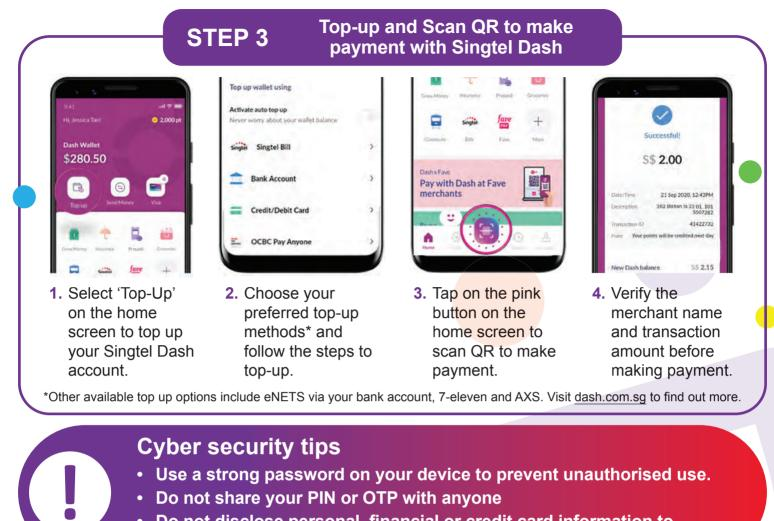
Starter Kit on Singtel Dash

DID YOU KNOW?

Singtel Dash is the all-in-one mobile wallet for your payment and lifestyle needs. Whether in-store or online, locally or globally, Dash enables you to make secure and easy payments wherever you go. Download Dash to shop, dine, commute and send money with your mobile phone now.



dash



 Do not disclose personal, financial or credit card information to little-known or suspicious websites.

Credit: Content provided by



HELPING YOU MAKE CONNECTIONS THAT MATTER



Because life is more colourful when you're connected

Seniors Go Digital is a programme that is specially designed to help you begin your digital journey, with online resources and fun learning sessions that will let you pick up new skills.

🔇 go.gov.sg/SeniorsGoDigital 🛛 🔇

6377 3800

Find Out More

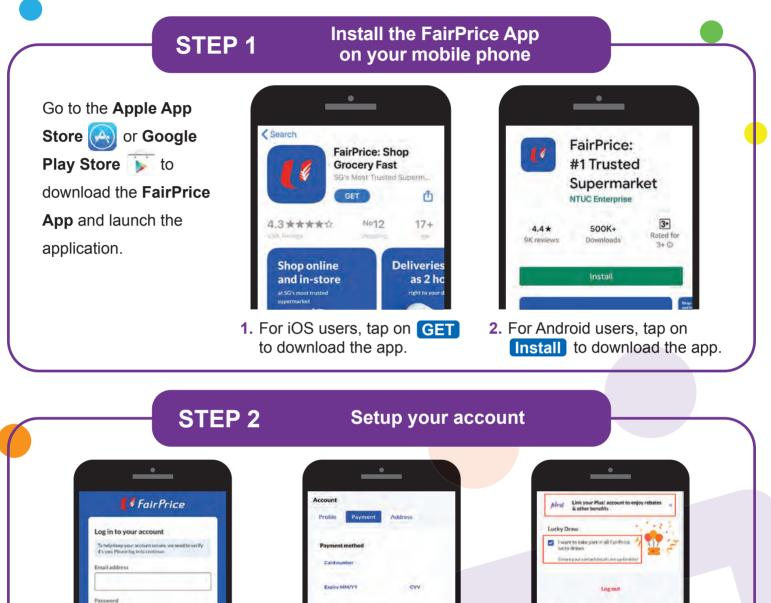




SG Digital Starter Kit on FairPrice Scan & Go

DID YOU KNOW?

Almost half of the FairPrice Scan & Go customers are senior citizens! With FairPrice Scan & Go, seniors can **skip the queue**, and use their **Pioneer**, **Merdeka** and **Senior Citizen** discounts too!



scan&do>

Shop Easy, Pay Fast

3. You can also link your PLUS! account to enjoy rebates and other benefits and check the Lucky Draw box to take part in all FairPrice lucky draws.

D.

Q

00



VISA

23

53

2. Set-up your payment

payment of your items.

details for easy

0

1

00

1. Sign up for an account

by providing your email

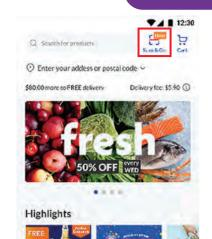
address, mobile number

and password via clicking on More, then Account tab.





STEP 3



1. Launch FairPrice App Tap on Ficon and check in by enabling GPS location in the app.



2. Shop As You Go by scanning the barcode of the item(s) you want to purchase & pay in the app. 3. Checkout Verify your e-receipt with your purchases at the FairPrice Scan &

& scan this QR co

Fair Price Xtra Vivo City 146 23 20

\$43.13

Go Kiosk to complete your shopping.

Cyber security tips

 Create a strong password for your online FairPrice account, with at least 8 characters and different character types (i.e. UPPERCASE, lowercase, 1234, !@#\$).

Scan and Shop as You Go!

- Never disclose your OTP, password or other personal details with anyone or unknown websites.
- Report any fraudulent credit/debit card charges to your bank and cancel your card immediately.

Credit: Content provided by



HELPING YOU

THAT MATTER



Because life is more colourful when you're connected

Seniors Go Digital is a programme that is specially designed to help you begin your digital journey, with online resources and fun learning sessions that will let you pick up new skills.

Find Out More S go.gov.sg/SeniorsGoDigital

6377 3800

🖂 info@sdo.gov.sg

MAKE CONNECTIONS





Starter Kit on Staying Safe Online

DID YOU KNOW?

Just as we lock our doors to keep burglars out, we must secure our devices and information to stay safe online. Here is a checklist to help you stay safe online.



2. Do not share personal data online



From: Singa Bank

Subject: Payment error

Please verify your account

info immediately. Log on now to www.singa.com/verify.

www.abc-xyz123.com

To: Mr John Tan

Be mindful not to overshare personal data online. Think about who you are giving your personal data to and whether it is necessary to do so.

Always understand the purpose for the collection, use and/or disclosure of your personal data. Seek clarification from the organisation if you are not clear why the requested information is needed.

Spot Signs of Phishing

Phishing is used by scammers to trick you to give them your personal or financial information such as login details, bank account and credit card numbers.

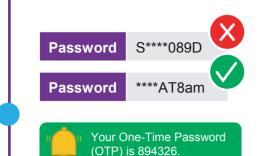
Beware of fake websites, emails or phone messages claiming to be from the government or service providers. Look out for misleading information. Be careful of urgent and unexpected requests for your confidential information in exchange for attractive rewards. Do not open or download any unverified links or attachments.



3.



Use strong passwords and enable 2FA



4.

5.

Create long and random passwords by using '5 different words' that you can remember (e.g. IhadKAYAtoastAT8am).

Do not reveal your password and One-Time Password (OTP) to anyone or unknown websites.

When available, enable 2-factor authentication (2FA) as an additional layer of verification.

Visit https://go.gov.sg/csa-pwchecker or scan this QR code to check if your password is strong



Check, before we share



Fight fake news and stop their spread.

- · Question the source
- Verify the information
- Check with fact-checking tools e.g. Factcheck.org and www.gov.sg/Factually (for Singapore-related news)

Credit: Cyber Security Agency of Singapore, Media Literacy Council and the Personal Data Protection Commission.



HELPING YOU MAKE CONNECTIONS THAT MATTER



Because life is more colourful when you're connected

Seniors Go Digital is a programme that is specially designed to help you begin your digital journey, with online resources and fun learning sessions that will let you pick up new skills.

S go.gov.sg/SeniorsGoDigital

6377 3800

Find Out More







- **02.** Never give personal information and One-Time Passwords (OTPs) over the phone. Always **verify with the organization's main hotline** and not through the contact details given in the suspected call.
- **03.** For unexpected calls showing a "+" prefix, it is an incoming international call. **Exercise** greater caution when answering them.

Produced in collaboration with Singapore Police Force and Cyber Security Agency of Singapore

SDO Hotline: 6377 3800

