



DID YOU KNOW?

You can surf the internet for FREE island wide using Wireless@SGx, Singapore's largest free Wi-Fi network that offers seamless and secure wireless connectivity and unlimited data usage.

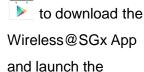
Find out more at go.gov.sg/ConnectWSGx

STEP 1

Install the Wireless@SGx app on your mobile phone

Go to the Apple App
Store or

Google Play Store



application.

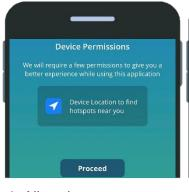


1. Click 'Let's Go' to start the configuration on your mobile phone.

Terms and Conditions use this application. 4. In case of any violation of these Terms of Use, IMDA reserves the right to seek all remedies available under the law and in equity for such violations. These Terms of Use apply to all visits to this application, both now and in the future. 5. IMDA reserves the right to change these Terms of Use from time to time at its sole discretion. All changes will be posted on this page, and your use of this application after such changes have been Accept & Continue

 Read the Terms and Conditions and click 'Accept & Continue'.

STEP 2A Set up Wireless@SGx connection on mobile phones with SIM cards





iOS users will be redirected to install a Wi-Fi profile in their devices. Follow the prompts to complete the configuration

Congratulations
Wireless@SGx Profile has been successfully created

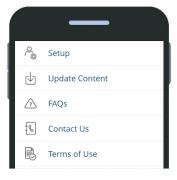
1. Allow the app to access your location.

The illustrations above are taken from iPhone interface.



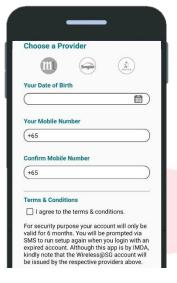


STEP 2B Set up Wireless@SGx connection on mobile phones without SIM cards



1. In the app, select "More" and "Setup".

Choose any service provider and enter your date of birth and local mobile number.





2. Complete the registration by entering the One-Time-Pin (OTP) that you received via SMS.



Cyber security tips (Credit: Cyber Security Agency of Singapore)

- Log out of your Wi-Fi connection or accounts after use.
- Clear browser's cache and internet history after each session.
- Beware of "free" Wi-Fi hotspots masquerading as a legitimate source.
 Once you have set up Wireless@SGx, you should not manually connect to any Wireless@SG network, and instead let the device connect automatically to the legitimate Wireless@SGx network.



HELPING YOU MAKE CONNECTIONS THAT MATTER



Because life is more colourful when you're connected

Seniors Go Digital is a programme that is specially designed to help you begin your digital journey, with online resources and fun learning sessions that will let you pick up new skills.





